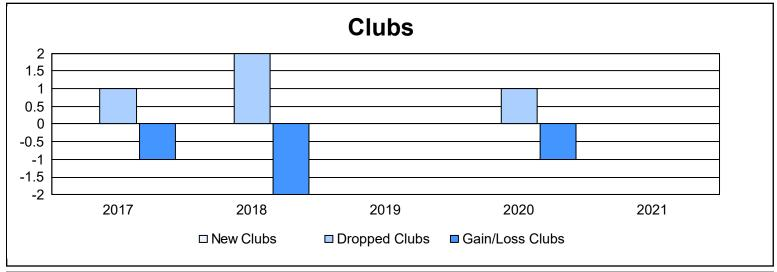
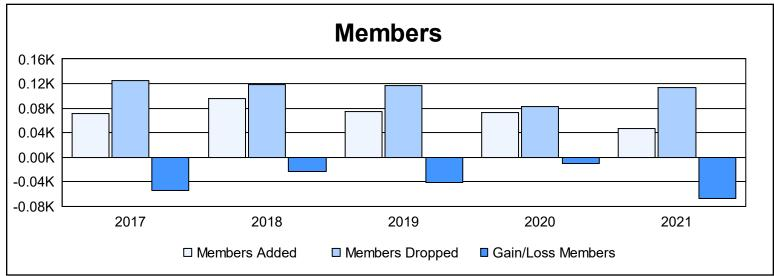
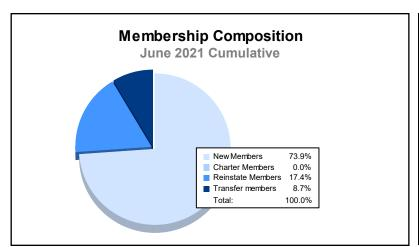
District 14 U

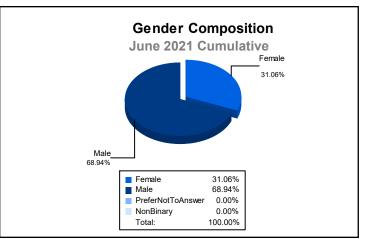
As of June 2021 Cumulative

| Year | New Clubs | Dropped Clubs | Gain/ Loss Clubs | New Members | Charter Members | Reinstate Members | Transfer Members | Total Member Added | Total Members Dropped | Gain/ Loss Members |
|-----------|--------------|------------------|------------------------|----------------|--------------------|----------------------|---------------------|--------------------------|-----------------------------|--------------------------|
| 2016-2017 | 0 | 1 | -1 | 62 | 1 | 5 | 3 | 71 | 125 | -54 |
| 2017-2018 | 0 | 2 | -2 | 80 | 1 | 4 | 11 | 96 | 119 | -23 |
| 2018-2019 | 0 | 0 | 0 | 68 | 0 | 7 | 0 | 75 | 116 | -41 |
| 2019-2020 | 0 | 1 | -1 | 68 | 0 | 2 | 2 | 72 | 82 | -10 |
| 2020-2021 | 0 | 0 | 0 | 34 | 0 | 8 | 4 | 46 | 113 | -67 |
| Average | 0 | 1 | -1 | 62 | 0 | 5 | 4 | 72 | 111 | -39 |









MBR0065 Page 2 of 2 5/10/2022 2:53:58AM